

Please can we leave our bags by the wall and get in alphabetical order of your last names.

3 Reward points each if we do this correctly!



The Actors Toolkit!

Vocals Skills

Physical Skills



What tools (skills) might an actor use to perform?



What do we have here?


- The year is 1870
- The body of a young girl named Charlotte Dymond has been found on the Moors
- · She has been MURDERED

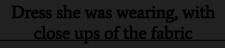
Detective Inspector...

- The Chief Detective Inspector has brought some evidence for you...
- You are no longer a Year 7 student, you are now going to 'Work In Character' as a Detective and investigate this case
- Look carefully at the evidence to see what clues you can find!

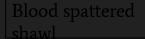























Evidence.

- . What information did you gather from the evidence?
- · What sort of person was Charlotte Dymond?
- How old was she? Did she have a job? Was she rich / poor? Where might she have lived? Where might she have been going? Why and How was she MURDERED!?

What is hot seating?



What is hot seating?

Hot seating is answering questions as though you are actually in that character's mind! It helps you to think and feel like them.

We call this 'working in character' in drama.

Detectives, we have had some new suspects come forward... We need to interview them to see if there is any more information on the case!





Who Do We Have Here?

Lord and Lady Thomas - the people who were hosting the party on the night of Charlotte's murder. Very wealthy and have a lot of power! Lady Thomas doesn't seem to like Charlotte as she was seen to be spending a lot of time with her husband! She also had been seen to be wearing expensive items that she claimed were 'gifts'... but who from?

Lord Thomas refuses to comment, but was recently seen in the jewelers nearby purchasing an expensive pearl necklace.... Suspicious!



Who Do We Have Here?

Matthew Weeks - Charlotte's finance who she is due to marry in a few months time. They have been an item for almost a year now, following a short relationship between Matthew and Charlotte's sister, Alice! Matthew has recently lost his job at a local factory and struggles with drinking and becoming easily aggravated... particularly with Charlotte who he 'no longer trusts'.

Matthew Weeks

Lord Thomas

Lady Thomas


Alice Dymond





Who Do We Have Here?

Some images of the party have been sent into the police station... but these are not normal images... they are still images!!!









Is this an interesting and effective still image?



Interesting, clear facial expressions

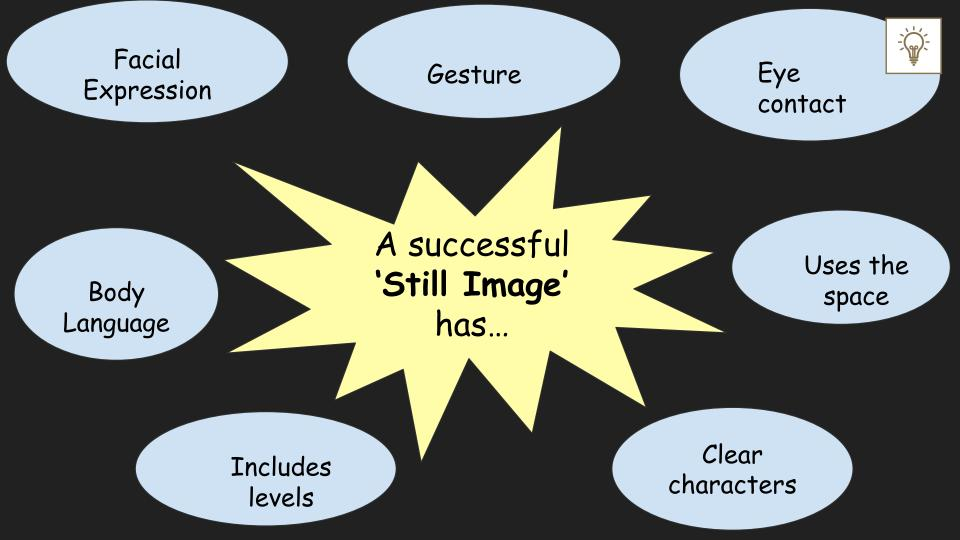
All characters involved

Completely still!

Creative and dynamic

Different levels and positions

You are now going to create your own living photograph, in Drama we call this a 'Still Image' (Not a freeze frame!)





You are now going to add a

Thought Track...

A Thought Track is when a character speaks their thoughts and feelings out loud - (NOT A CONVERSATION WITH ANOTHER PERSON!)

FLASHBACKS

- · A Flashback is a scene that includes speech and movement (role play) and tells the audience something important that happened in the past.
- •What do you think Charlotte's life was like before she was murdered?
- ·Was she happy / sad?
- ·How did she get on with her family and fiancé?

FLASH-FORWARD

- · A Flash-forward is the same technique but tells the audience something that happens in the future.
- We are now going to jump forward to after Charlotte's death - when the Police interviewed the suspects!

WHO ARE OUR SUSPECTS?

What are these drama techniques?

Still image

Thought Tracking

Hot Seating

Flash Forward

Flashback

3, 2, 1 - ACTION!

We can use a 'dramatic freeze' to help build up suspense for an audience

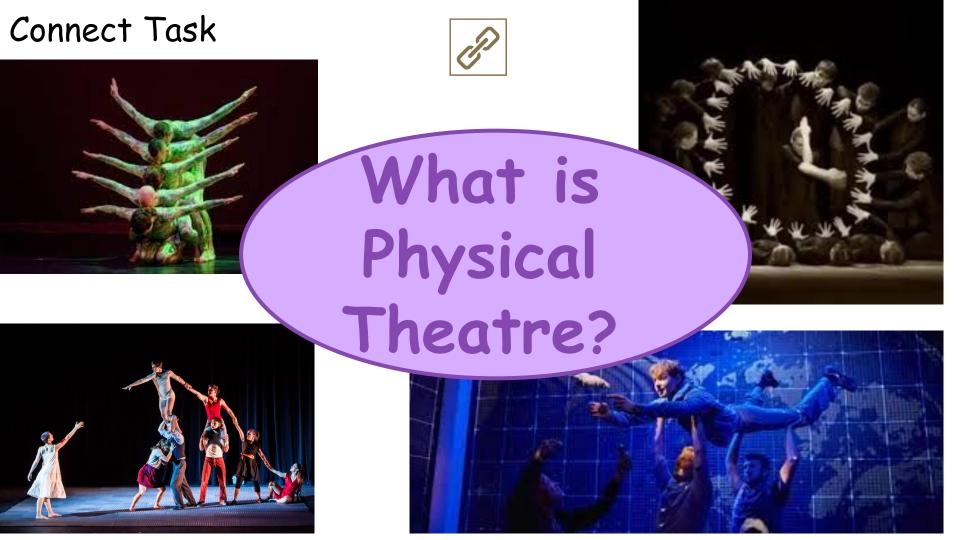
- ·Add in a freeze just before the murder happens!
- ·What does this add to the scene?
- •Has the scene been improved?
- ·Does the death look more dramatic?





Please can we leave our bags by the wall and sit in a semicircle in alphabetical order of last name.

3 Reward Points
each if we manage
to do this
correctly!





What are the performers creating using their bodies?



Start at 1 min 20

Physical Theatre is...





Movement driven theatre that uses the body to create shapes and tell stories

Characteristics of Physical Theatre are...

- Movement
- · Mime
- · Gesture
- Dance



Music, Props, Puppetry and Shadow Theatre are often used to help create interesting Physical theatre, but the main emphasis is on using your body

Learning Objectives:

To understand what Physical Theatre is and the characteristics of Physical Theatre

To develop knowledge of Physical Theatre companies

To experiment with and develop use of movement skills



- WHAT WAS THE STORY ABOUT?

- WAS IT CLEAR?

- WHAT WAS MISSING THAT YOU WOULD NORMALLY SEE IN A PERFORMANCE?

- DID IT MATTER THAT IT WAS MISSING?

Physical Theatre:

Using the body, and movement, to tell the story, rather than relying on the spoken word.

Physical Theatre:

Using the body, and movement, to tell the story, rather than relying on the spoken word.



Why do performers choose to use Physical Theatre?



How do we create interesting and effective Physical Theatre?



Ingredients of a good piece of Physical Theatre!

- o Be imaginative!
- o Using clear positions and actions
 - o Clear facial expression
 - o Good use of space
 - o Different heights and levels
 - o Everyone being involved
- o Showing clear relationships between people
 - o Moving fluidly into position
 - o Create interesting sounds

Example



What performance techniques did these companies use as well as Physical Theatre?



Transitions and dance





Plenary

What do you and your group need to work on next lesson before you perform?

A minute to discuss then choose a spokesperson to share back to the class.