# Welcome to Year 7 Drama!

Please can we leave our bags by the wall and get in alphabetical order of your last names.

3 Reward points each if we do this correctly!



## The Actors Toolkit!

Physical Skills

What tools (skills) might an actor use to perform? Vocals Skills

(((()

## What do we have here?

- The year is 1870
- The body of a young girl named Charlotte Dymond has been found on the Moors
- She has been MURDERED

### Detective Inspector....

- The Chief Detective Inspector has brought some evidence for you...
- You are no longer a Year 7 student, you are now going to 'Work In Character' as a Detective and investigate this case
- Look carefully at the evidence to see what clues you can find!







Dress she was wearing, with close ups of the fabric



One shoe






### Evidence.

- What information did you gather from the evidence?
- What sort of person was Charlotte Dymond?
  How old was she? Did she have a job? Was she rich / poor? Where might she have lived? Where might she have been going? Why and How was she MURDERED!?

#### What is hot seating?



#### What is hot seating?

#### Hot seating is answering questions as though you are actually in that character's mind! It helps you to think and feel like them.

We call this 'working in character' in drama.

Detectives, we have had some new suspects come forward... We need to interview them to see if there is any more information on the case!





### Who Do We Have Here?

Lord and Lady Thomas - the people who were hosting the party on the night of Charlotte's murder. Very wealthy and have a lot of power! Lady Thomas doesn't seem to like Charlotte as she was seen to be spending a lot of time with her husband! She also had been seen to be wearing expensive items that she claimed were 'gifts'... but who from?

Lord Thomas refuses to comment, but was recently seen in the jewelers nearby purchasing an expensive pearl necklace.... Suspicious!



### Who Do We Have Here?

<u>Matthew Weeks</u> – Charlotte's finance who she is due to marry in a few months time. They have been an item for almost a year now, following a short relationship between Matthew and Charlotte's sister, Alice! Matthew has recently lost his job at a local factory and struggles with drinking and becoming easily aggravated... particularly with Charlotte who he 'no longer trusts'.

# Matthew Weeks

Lord Thomas

Lady Thomas

Alice Dymond

# Welcome to Year 7 Drama!

Please can we leave our bags by the wall and get in alphabetical order of your last names.

3 Reward points each if we do this correctly!





# Learning Objective


- To understand what a 'Still Image' and 'Thought Tracking' are
- To be able to use a 'Still Image' and 'Thought Tracking' effectively





### Who Do We Have Here?

Some images of the party have been sent into the police station... but these are not normal images... they are still images!!!





Is this an interesting and effective still image?



Is this an interesting and effective still image?



Interesting, clear facial expressions

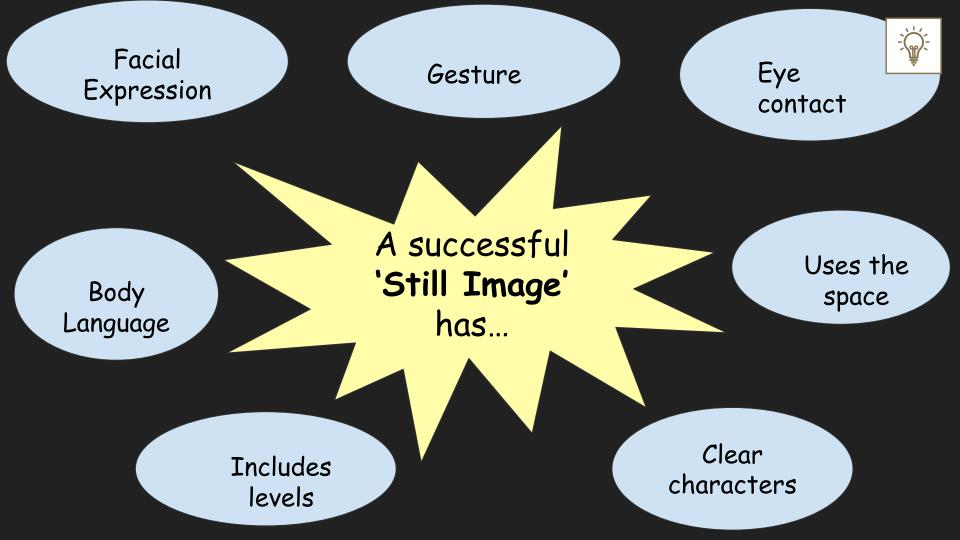
> Different levels and positions

Completely still!

All characters

Creative and dynamic

You are now going to create your own living photograph, in Drama we call this a 'Still Image' (Not a freeze frame!)





# You are now going to add a Thought Track...

#### A Thought Track is when a character speaks their thoughts and feelings out loud -(NOT A CONVERSATION WITH ANOTHER PERSON!)

## FLASHBACKS

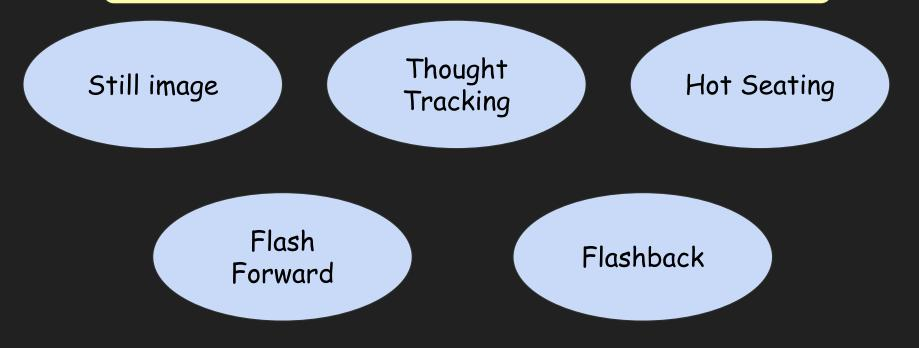
- A Flashback is a scene that includes speech and movement (role play) and tells the audience something important that happened in the past.
- •What do you think Charlotte's life was like before she was murdered?
- •Was she happy / sad?
- •How did she get on with her family and fiancé?

## FLASH-FORWARD

- A Flash-forward is the same technique but tells the audience something that happens in the future.
- We are now going to jump forward to after Charlotte's death when the Police interviewed the suspects!

### WHO ARE OUR SUSPECTS?





# 3, 2, 1 - ACTION!

We can use a 'dramatic freeze' to help build up <u>suspense</u> for an audience

- •Add in a freeze just before the murder happens!
- •What does this add to the scene?
- •Has the scene been improved?
- Does the death look more dramatic?

