



Where can studying Modern Foreign Languages take you?

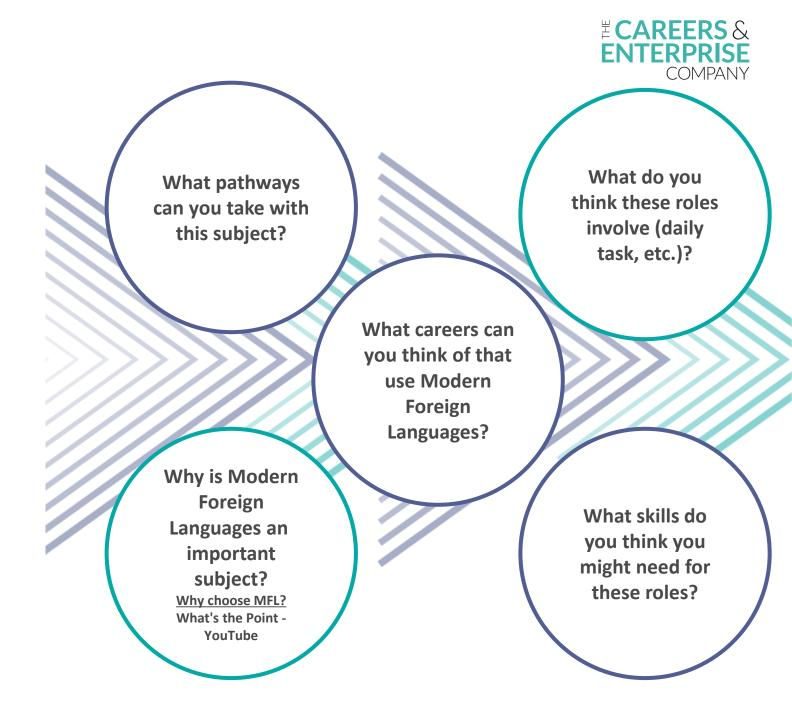
Highlighting the relevance of Modern Foreign Languages to future careers and opportunities



# Why Modern Foreign Languages matters

Have you ever considered where studying Modern Foreign Languages can take you?

Today, we'll be exploring some of the career opportunities that are available to you, as well as the various pathways you can take to get there.





# Explore a career as a...

Here are some example roles and careers linked to

Modern Foreign Languages

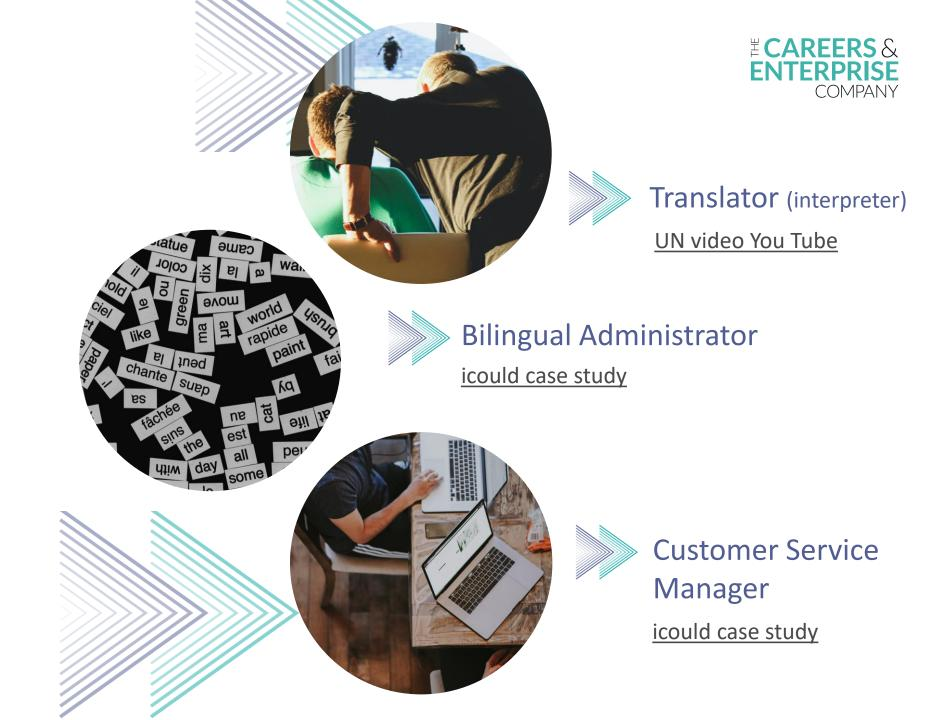




# Explore a career as a...

Here are some example roles and careers linked to

Modern Foreign Languages







# Discover more about the role

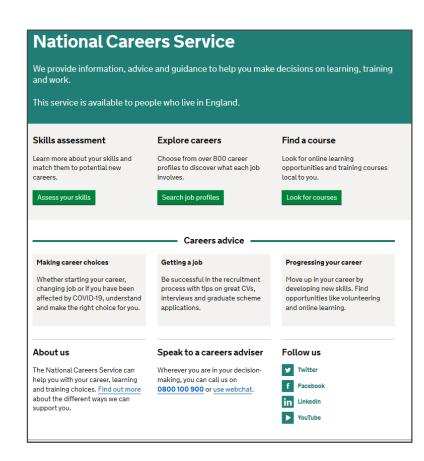
Explore careers using <u>National Careers Service</u> and find out about what jobs involve and how they are right for you

### **Includes:**

- Average salary
- Typical hours
- Work patterns
- Pathways/How to become
- Essential Skills
- Daily tasks
- Career path and progression
- Current opportunities

### **Research Ideas:**

Diplomatic Service Officer
Entrepreneur (Chief Executive)
Marketing Executive
Translator (Interpreter)
Bilingual Administrator
Customer Service Manager









# Why not teach Modern Foreign Languages?

Start in the classroom, where you go from there is up to you. Bring your passion for your subject, keep learning, and pass your knowledge onto others

- No two days are the same and neither are the pupils
- Once qualified you can teach throughout your life
- You could teach abroad

- Progress your career into leadership and management
- Bring your outside interests into the classroom and your subject

# Why is Modern Foreign Languages important?

- Employers value languages to communicate and compete in the global market
- Languages are increasingly becoming a requirement for many graduate schemes

# **Explore teaching**

Jem's Story

Every Lesson Shapes a Life

# The right skills to teach?

Love to keep learning?

Love to nurture imagination?

What makes a great teacher?







## GCSE

While there are different routes you can take to be a teacher there are a few essential things that you will need:
 A minimum GCSE Grade 4 or above in English and maths (plus science if you want to teach primary)
 A degree or equivalent qualification

#### A level

A levels are 2 years of study

### Degree

#### **Complete a degree course**

It is possible to get QTS as part of an undergraduate degree, for example:

- Bachelor of Arts (BA) with QTS
- Bachelor of Education (BEd) with QTS
- Bachelor of Science (BSc) with QTS

#### T Level

T Levels are nationally recognised, technical qualifications for 16–19-yearolds. Designed by leading employers, one T Level is equivalent in size to 3 A levels

## Vocational/Technical Qualification

These include BTEC, Applied General Qualifications (AGQ) and Vocational Technical Qualifications (VTQ) – all at Level 3

## Level 4/5 qualifications

Complete a L4/5 course and top up to a degree – L4/5 includes Certificate of HE, Diploma of HE, Higher Technical Qualification (HTQ), HNC, HND and Foundation degrees

Top up to a degree (Level 6) in a year of full-time study

## **Apprenticeship**

Apprenticeships are jobs which combine practical work and study. Intermediate is Level 2, Advanced is Level 3

## Higher apprenticeships

Higher level apprenticeship (foundation degree / Level 5)

## Degree apprenticeships

Degree apprenticeship (Level 6-7). There is a Level 6 Teaching apprenticeship programme

Initial Teacher Training (ITT) with qualified teacher status (QTS)

Teacher



# Why not teach activity?





- Pick a topic in Languages you think you would like to try and teach
- Agree your choice of topic with your teacher and the length of session (and with which group)
   (It may be the perfect opportunity to try this with a younger class lower down the school, or as a transition activity for Y6)
- Plan a short activity to cover the topic in a way you feel will be engaging and memorable for your peers as part of a lesson starter, main activity or plenary

#### **Consider:**

- What are you trying to achieve (teach)? Be clear what information you intend to impart
- How will you make it fun? How will you make it 'stick'? How long will this take?
- What type of activity will you plan for? (written/practical)
- How will you know others have learned it?
- How will you make sure everyone is stretched and challenged?
- What will the end-product be?

Once you have checked it with your teacher, try the lesson with a small group (as agreed by your teacher) Try and get feedback during and after the session from those in the lessons and from the teacher

#### After, consider:

- What you enjoyed about the experience
- Whether this is something, with training, you would enjoy
- How you felt when others learned from you







# Non-obvious careers using Modern Foreign Languages: Ever thought about..?

- How to become a Company Director:
  Wasim'sstory
- <u>Careers ideas and</u><u>information Modern</u>Languages
- How to become a Corporate Social
  Responsibility coordinator: Ben's story

Secret Service Personnel | Explore careers | National Careers Service

Business Development Manager

Explore careers | National Careers Service

How to become a Humanitarian Worker: Camilla's story Border Force Officer | Explore careers | National Careers Service







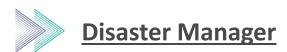




# MYPATH Job of the week (Modern Foreign Languages)













# Languages careers in a changing world: How can I future-proof my career pathway?

The world will be changing drastically in the next few years to cope with the impacts of climate change and nature loss, and the need to lower greenhouse gas emissions and unsustainable practices. How might this steer your choice of career path using your Languages skills?

# Sustainability

means meeting our own needs without compromising the ability of future generations to meet their own needs.

(UN definition)















# Languages careers in a changing world



**Modern Foreign Languages (MFL) Teacher** 

# Every career can be sustainable

- 1. Use your skills and passion for sustainability to help businesses adapt
- 2. Work for a company with sustainable values3. Innovate for a sustainable future













# Become a Modern Foreign Languages Assistant abroad

(The British Council)

# Why?

- Improve your language skills
- Learn the culture of another country
- Opportunity to travel to other parts of the world
- Gain professional experience
- Get paid in your teaching placement
- Great for you C.V.

# Where?

Austria Belgium
China France
Hong Kong Italy
Switzerland Latin America

Canada (Quebec) Germany

Spain



Read alumni-stories










# 7 Modern Foreign Languages Pathways









# 7 Combine Study and Work

# **Apprenticeships**

- Marine Pilot
- Teacher
- Intelligence Analyst
- Journalist
- Transport Planner

- Travel Consultant
- Aviation Operation Manager
- Commercial Procurement
- Cabin Crew
- Air Traffic Controller

# **T Levels**

T Levels | National Careers Service

Education and Childcare | T Levels

Media, Broadcast and production | T Levels

Management and Administration | T Levels

### **VTQs**

Vocational Technical Qualifications (VTQs) | National Careers Service

- Travel and Tourism
- Entry Level Latin











# **HTQs (Higher Technical Qualifications)**

Higher technical qualifications (HTQs) | National Careers Service

### You might find courses in:

- Islamic Studies
- Arabic Languages
- International Travel and tourism Management
- Tourism, Hospitality and Events Management



# **A levels**

A levels | National Careers Service

#### You might find courses in:

- French
- German
- Italian
- Mandarin
- Japanese

PanjabiModern Hebrew

Polish

• Bengali

Biblical Hebrew

• Spanish

# **Higher education**

<u>Higher education | National Careers Service</u> <u>You can explore undergraduate courses in Modern Foreign Languages</u>

#### You might find courses in:

- Biology
- Human Biology
- Molecular Science
- Animal Science
- Environmental Science









# **Work Pathways**

# Supported internships with an education, health and care plan

<u>Supported internships | National Careers Service</u>

#### **Watch Saul's story**

## You might read about:

- Access to Work Funding (if you have a disability or health condition)
- Preparing for Adulthood
- <u>Talking Futures</u> (A parents' toolkit for career conversations)

# **School leaver schemes**

School leaver schemes | National Careers Service

### You might read about:

- How to fill in an application form
- How to write a CV
- Interview help
- Progressing your career (Careers Advice from NCS)







# 7 University League Tables

# See at a glance the university ranking for Modern Foreign Languages

Rankings: French Rankings (the completeuniversityguide.co.uk

## Filter by:

- Overall score
- Entry standards
- Student satisfaction
- Research quality
- Research intensity
- Graduate prospects











# **Discover Uni**

Have you ever considered if higher education is right for you?

## 1.Go to https://discoveruni.gov.uk/

## 2. Search for a course or subject

(You should get a page of search results, you can filter these by university or college, whether you want to study full or part time or perhaps you want to see that courses are near you)

Once you have had a look at a few different courses and subjects now it is time to compare some side by side

- **3. Check out this video which shows you how to use our comparison tool** <a href="https://youtu.be/dBFzCQgTp81">https://youtu.be/dBFzCQgTp81</a> Pick 5 courses and add these as a saved course and then you can compare
- 4. Once you have your chosen five side by side, try to answer the following questions:
- a. What kinds of qualifications do students on the course have when they start the course?
- b. How many have a placement year?
- c. How many courses let you study abroad?
- d. Which has the highest student satisfaction rating? How do you know this?
- e. What kinds of job do graduates from this course go on to?
- f. Which course has the highest salary after three years? (higher/lower than national average)
- g. Choose your favourite course and explain why you chose this course over the others?







# **Discover Uni**

Have you ever considered if higher education is right for you?

## 1.Go to <a href="https://discoveruni.gov.uk/">https://discoveruni.gov.uk/</a>

### 2. Search for a course or subject

(You should get a page of search results, you can filter these by university or college, whether you want to study full or part time or perhaps you want to see that courses are near you)

Once you have had a look at a few different courses and subjects now it is time to compare some side by side

- **3. Check out this video which shows you how to use our comparison tool** <a href="https://youtu.be/dBFzCQgTp81">https://youtu.be/dBFzCQgTp81</a> Pick 5 courses and add these as a saved course and then you can compare
- 4. Once you have your chosen five side by side, try to answer the following questions:

Is the data I am looking at for a course or a subject?

- a. What year, or years, does the data relate to?
- b. How many students or graduates is this data based on?
- c. Does the data represent all the students on the course or subject area?
- d. Does the data include people like me?
- e. What factors might impact the data?





1|

In 10 years time...

Job in 10 years time (related to a language):

What GCSEs helped you get this job:

What KS5 Pathways choice did you make and what did you study:

Apprenticeship

T level

A Level

other L3 equivalent

Post 18 pathways choices did you make: explain:

Study & Work

Study

Work

Essential skills used in the job:

**Progression route:** 

\_\_\_\_\_





My local options...

Subject chosen (relate	ed to a language)	:
------------------------	-------------------	---

oca	l apprenticeshi	ps options:	Other	options:
-----	-----------------	-------------	-------	----------

The pros and cons of these options for me: Pros: Cons:

Consider how these will apply and explain: Cost Travel Convenience \_\_\_\_\_ Aspirations \_\_\_\_ Personal circumstances Other

Final choice – justify:

**Next steps:** 







# Prepare a 3 - 5 minute talk to share with a small group on any role that interests you related to a language





Where do you need to go to carry out the role



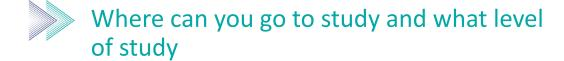


What's the chances of getting this role





Who do you look up to in this role





What might a typical day look like





My career path....













Video

Watch

Watch

here

here



**Skills Builder** 

Resource KS3

Short Lesson

Short Lesson

Speaking Step 6-8





Skills Builder

**Resource KS4** 

**Short Lesson** 

Short Lesson

Speaking Step 8-10

Skills Builder





Skills Builder

**Short Lesson** 

Speaking

Step 10-12

**Resource Post 16** 



# **Essential Skills**

Here are three key skills needed for a career that uses





# Modern Foreign Languages









<u>Watch</u> <u>here</u>

Short Lesson
Staying Positive St
ep 6-8

<u>Listening Step 6-8</u>
<u>Listening Step 8-10</u>

<u>Short Lesson</u>

<u>Short Lesson</u>

Short Lesson
Staying Positive
Step 8-10

Short Lesson
Listening Step
10-12

Short Lesson
Staying Positive
Step 10-12







8|



	Speaking	Tick which apply
Step 6	I speak effectively by using appropriate tone, expression and gesture	
Step 7	I speak engagingly by using facts and examples to support my points	
Step 8	I speak engagingly by using visual aids to support my points	
Step 9	I speak engagingly by using tone, expression and gesture to engage listeners	
Step 10	I speak adaptively by changing my language, tone and expression depending on the response of listeners	
Step 11	I speak adaptively by planning for different possible responses of listeners	
Step 12	I speak adaptively by changing my content depending on the response of listeners	

My Strength (s)			

My area	(s) of	Development
---------	--------	-------------





My area (s) of Development



8|(





	Listening	Tick which apply
Step 6	I show I am listening by how I use eye contact and body language	
Step 7	I show I am listening by using open questions to deepen my understanding	
Step 8	I show I am listening by summarising and rephrasing what I have heard	
Step 9	I am aware of how a speaker is influencing me through their tone	
Step 10	I am aware of how a speaker is influencing me through their language	
Step 11	I listen critically and compare different perspectives	
Step 12	I listen critically and think about where differences in perspectives come from	

My Strength (s)







8|



	Staying Positive	I can do this
Step 6	I keep trying when something goes wrong and encourage others to keep trying too	
Step 7	I look for opportunities in difficult situations	
Step 8	I look for opportunities in difficult situations, and share these with others	
Step 9	I look for opportunities in difficult situations, and adapt plans to use the opportunities	
Step 10	I look for opportunities in difficult situations, and create new plans to use the opportunities	
Step 11	I identify risks and gains in opportunities	
Step 12	I identify risks and gains in opportunities, and make plans to manage them	

My Strength (s)	

My area	(s) (	of Dev	/elopn	nent



