

# My Learning My Future

#### Where can studying Media Studies take you?

Highlighting the relevance of Media Studies to future careers and opportunities



# Why Media Studies matters

Have you ever considered where studying Media Studies can take you?

Today, we'll be exploring some of the career opportunities that are available to you, as well as the various pathways you can take to get there. What pathways can you take with this subject?

> What careers can you think of that use Media Studies?

Why is Media Studies an important subject? Media Studies - why everyone should study it The Media insidert -YouTube What do you think these roles involve (daily task, etc.)?

*≝***CAREERS** &

ENTERPRISE

COMPANY


What skills do you think you might need for these roles?



Explore a career as a...

Here are some example roles and careers linked to

**Media Studies** 





Explore a career as a...

Here are some example roles and careers linked to

**Media Studies** 





## **Discover more about the role**

Explore careers using <u>National Careers Service</u> and find out about what jobs involve and how they are right for you

#### Includes:

- Average salary
- Typical hours
- Work patterns
- Pathways/How to become
- Essential Skills
- Daily tasks
- Career path and progression
- Current opportunities

#### **Research Ideas:**

Broadcast JournalistMedia ResearcherMedia Assistant/ManagerMarketing ExecutivePublic Relations OfficerTV Presenter



#### National Careers Service

We provide information, advice and guidance to help you make decisions on learning, training and work.

This service is available to people who live in England.

Skills assessment	Explore careers	Find a course					
Learn more about your skills and match them to potential new careers.	Choose from over 800 career profiles to discover what each job involves.	Look for online learning opportunities and training courses local to you.					
Assess your skills	Search job profiles	Look for courses					
Careers advice							
Making career choices	Getting a job	Progressing your career					
Whether starting your career, changing job or if you have been affected by COVID-19, understand and make the right choice for you.	Be successful in the recruitment process with tips on great CVs, interviews and graduate scheme applications.	Move up in your career by developing new skills. Find opportunities like volunteering and online learning.					
About us	Speak to a careers adviser	Follow us					
The National Careers Service can	Wherever you are in your decision-	-					
help you with your career, learning and training choices. <u>Find out more</u>	making, you can call us on 0800 100 900 or use webchat.	f Facebook					
about the different ways we can support you.		in LinkedIn					
		> YouTube					





# Why not teach Media Studies?

Start in the classroom, where you go from there is up to you. Bring your passion for your subject, keep learning, and pass your knowledge onto others

- No two days are the same and neither are the pupils
- Once qualified you can teach throughout your life
- You could teach abroad

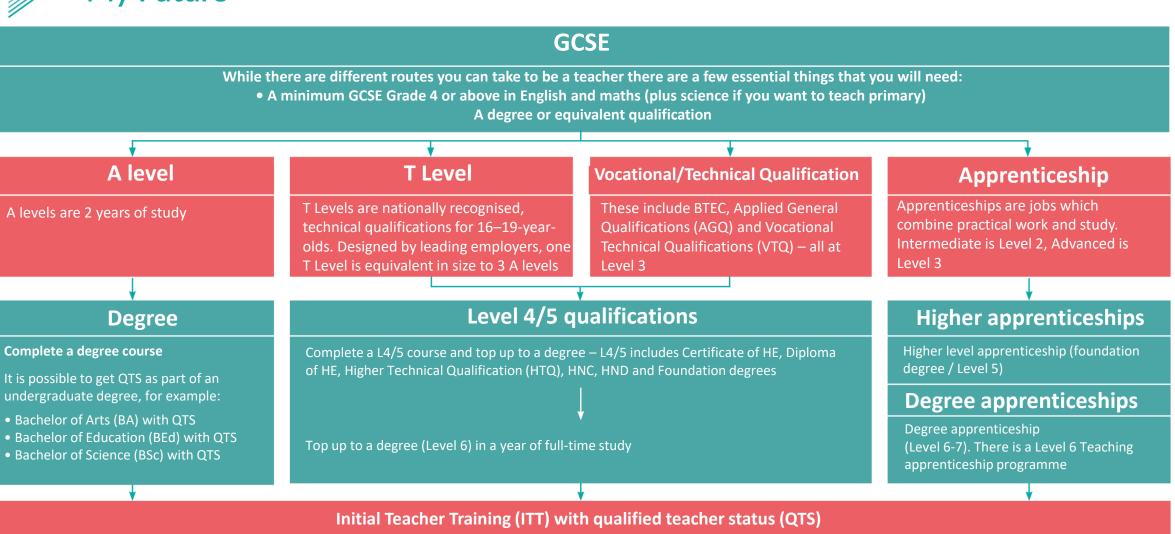
- Progress your career into leadership and management
- Bring your outside interests into the classroom and your subject







COMPANY



Teacher





- Pick a topic in Media Studies you think you would like to try and teach
- Agree your choice of topic with your teacher and the length of session (and with which group) (It may be the perfect opportunity to try this with a younger class lower down the school, or as a transition activity for Y6)
- Plan a short activity to cover the topic in a way you feel will be engaging and memorable for your peers as part of a lesson starter, main activity or plenary

#### Consider:

- What are you trying to achieve (teach)? Be clear what information you intend to impart
- How will you make it fun? How will you make it 'stick'? How long will this take?
- What type of activity will you plan for? (written/practical)
- How will you know others have learned it?
- How will you make sure everyone is stretched and challenged?
- What will the end-product be?

Once you have checked it with your teacher, try the lesson with a small group (as agreed by your teacher) Try and get feedback during and after the session from those in the lessons and from the teacher

#### After, consider:

- What you enjoyed about the experience
- Whether this is something, with training, you would enjoy
- How you felt when others learned from you





# **Non-obvious jobs using Media Studies: Ever thought about..?**

- How to become a Marketing and Communication Intern: Lara's story
- Careers ideas and information - Media



How to become a Promotions Producer: Kim's story



How to become an Associate Producer: Ellie's story

BBC Bitesize

https://www.bbc.co.uk/bit esize/articles/zhst2sg



#### **Everyone Can Be Creative**

Travel Agency Manager | Explore careers | National Careers Service



- Advertising Arts Director | Explore careers | National Careers Service
- Commissioning Editor | Explore careers | National Careers Service



https://nationalcareers.ser vice.gov.uk/explore-careers





# **MYPATH Job of the week (Media Studies)**







**Careers in Media Studies** 





# Media Studies careers in a changing world: How can I future-proof my career pathway?

The world will be changing drastically in the next few years to cope with the impacts of climate change and nature loss, and the need to lower greenhouse gas emissions and unsustainable practices. How might this steer your choice of career path using your Media Studies skills?



Sustainability means meeting our own needs without compromising the ability of future generations to meet their own needs. (UN definition)





liers Park Founders 4Schools





# Media Studies careers in a changing world



**Environmental Film-Maker** 



Eco Manager (Film)







**/illiers Park**Educational Trust

Founders<mark>4</mark>Schools



Every career can be sustainable 1. Use your skills and passion for sustainability to help businesses adapt 2. Work for a company with sustainable values 3. Innovate for a sustainable future

### My Learning My Future A spotlight on Technicians using Media Studies

6



Discover here how the technical jobs related to Media Studies keep industries moving and the real difference technicians make in our lives.










# 7 Media Studies Pathways









# 7 Combine Study and Work

### **Apprenticeships**

- Advertising Executive
- Digital Marketer
- Broadcast Media Production and
  Public Relations Officer Editing Assistant
- Film Production Assistant
- Journalist



- Social Media Executive
- Teaching Assistant

### **T** Levels

T Levels | National Careers Service

- T Levels | Education and Childcare
- T Levels | Media, Broadcast and Production

### **VTQs**

Vocational Technical Qualifications (VTQs) | National Careers Service


- Digital Media
- Creative Digital Media Production
- Creative Media Practice

- Creative Media Production
- Theatre and Media Make Up









### **HTQs (Higher Technical Qualifications)**

Higher technical qualifications (HTQs) | National Careers Service

You might find courses in:

- Creative Media Production (Computer Games Design)
- Creative Media Production
- Creative Media (Film and Television)
- Performing Arts (Media Hair and Make Up)





#### ENTERPRISE COMPANY

# A levels | National Careers Service

You might find courses in:

- Media Studies
- Film Studies

### **Higher education**

<u>Higher education | National Careers Service</u> <u>You can explore undergraduate courses in Media Studies</u>

#### You might find courses in:

- Film Making
- Digital Film and TV Production
- Creative Media
- Audio Production
- Media and Communication and Creative Writing
- Media Studies and Journalism

- Applied Media
- Media and Communication
- Media Production
- Film and Media
- Media Studies and Production



# 7 Work Pathways

# Supported internships with an education, health and care plan

Supported internships | National Careers Service

Watch Saul's story

You might read about:

- Access to Work Funding (if you have a disability or health condition)
- Preparing for Adulthood
- <u>Talking Futures</u> (A parents' toolkit for career conversations)





### **School leaver schemes**

School leaver schemes | National Careers Service

#### You might read about:

- How to fill in an application form
- How to write a CV
- Interview help
- Progressing your career (Careers Advice from NCS)







# 7 University League Tables

### See at a glance the university ranking for Communication and Media Studies

Communication and Media Studies Rankings (thecompleteuniversityguide.co.uk)

Filter by:

- Overall score
- Entry standards
- Student satisfaction
- Research quality
- Research intensity
- Graduate prospects







# **Discover Uni**

Have you ever considered if higher education is right for you? 1.Go to https://discoveruni.gov.uk/

#### 2. Search for a course or subject

(You should get a page of search results, you can filter these by university or college, whether you want to study full or part time or perhaps you want to see that courses are near you)

Once you have had a look at a few different courses and subjects now it is time to compare some side by side

Discover

**3.** Check out this video which shows you how to use our comparison tool <u>https://youtu.be/dBFzCQgTp8I</u> - Pick 5 courses and add these as a saved course and then you can compare

#### 4. Once you have your chosen five side by side, try to answer the following questions:

a. What kinds of qualifications do students on the course have when they start the course?

b. How many have a placement year?

c. How many courses let you study abroad?

d. Which has the highest student satisfaction rating? How do you know this?

e. What kinds of job do graduates from this course go on to?

f. Which course has the highest salary after three years? (higher/lower than national average)

g. Choose your favourite course and explain why you chose this course over the others?





# **Discover Uni**

Have you ever considered if higher education is right for you? 1.Go to https://discoveruni.gov.uk/

#### 2. Search for a course or subject

(You should get a page of search results, you can filter these by university or college, whether you want to study full or part time or perhaps you want to see that courses are near you)

Discover

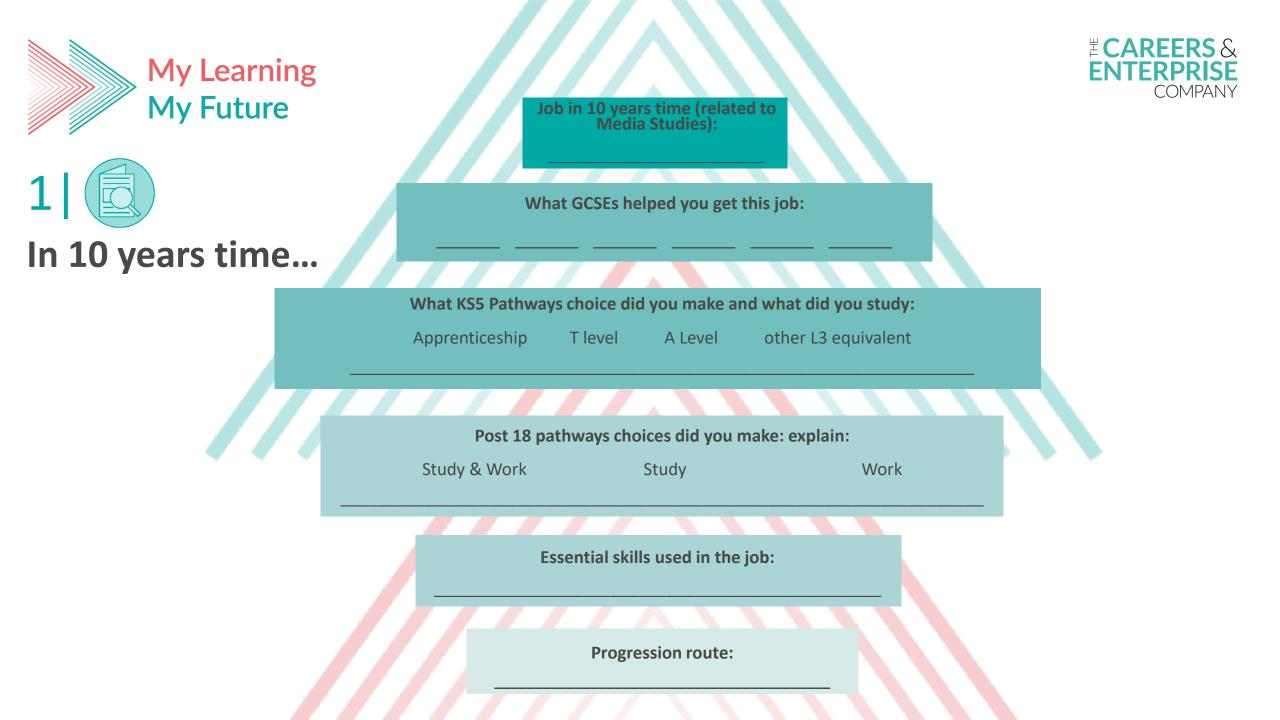
Once you have had a look at a few different courses and subjects now it is time to compare some side by side

**3.** Check out this video which shows you how to use our comparison tool <u>https://youtu.be/dBFzCQgTp8I</u> - Pick 5 courses and add these as a saved course and then you can compare

#### 4. Once you have your chosen five side by side, try to answer the following questions:

Is the data I am looking at for a course or a subject?

- a. What year, or years, does the data relate to?
- b. How many students or graduates is this data based on?
- c. Does the data represent all the students on the course or subject area?
- d. Does the data include people like me?
- e. What factors might impact the data?



	Subject chosen (related to Media Studies	;):	ENTERPRISE COMPANY
Local college options:	Local apprenticeships options:	Other options:	
D			
		ons.	
Aspiration	nce	n:	
	P Cost Travel Convenie Aspiratio Personal	Local college options:    Local apprenticeships options:	The pros and cons of these options for me:      Pros:    Cons:      Consider how these will apply and explain:







### Prepare a 3 - 5 minute talk to share with a small group on any role that interests you related to Media Studies

### What's the role



Where do you need to go to carry out the role



Where has the interest come from



What do you need to do to become one



Where can you go to study and what level of study



What's the chances of getting this role



Who do you look up to in this role



What might a typical day look like

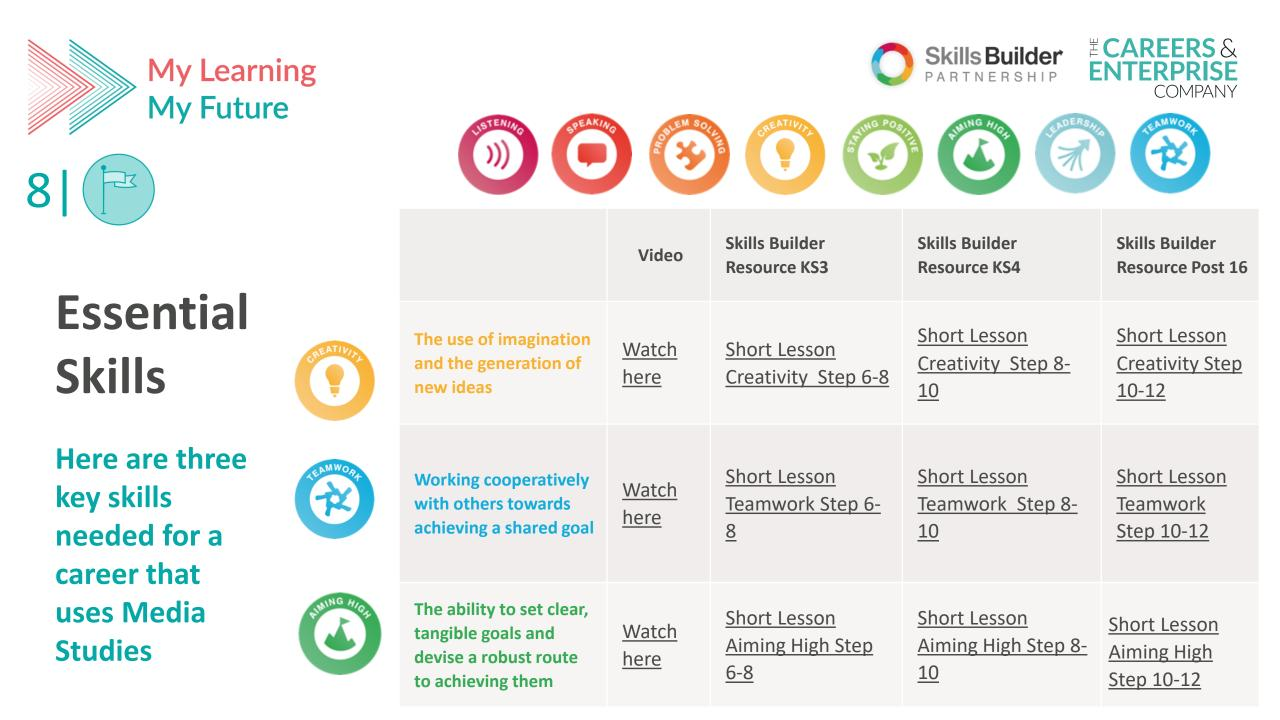






### My career path....









	Creativity	Tick which apply
Step 6	I use creativity in the context of work	
Step 7	I use creativity in the context of my wider life	
Step 8	I develop ideas by using mind mapping	
Step 9	I develop ideas by asking myself questions	
Step 10	I develop ideas by considering different perspectives	
Step 11	I innovate effectively when working in a group	
Step 12	I innovate effectively by seeking out varied experiences and stimuli	

My Strength (s)

My area (s) of Development







Teamwork		Tick which apply
Step 6	I contribute to group decision making	
Step 7	I contribute to group decision making, whilst recognising the value of others' ideas	
Step 8	I contribute to group decision making, encouraging others to contribute	
Step 9	I improve the team by not creating unhelpful conflicts	
Step 10	I improve the team by resolving unhelpful conflicts	
Step 11	I improve the team by building relationships beyond my immediate team	
Step 12	I influence the team by reflecting on progress and suggesting improvements	

My Strength (s)

My area (s) of Development







	Aiming High	Tick which apply
Step 6	I set goals informed by an understanding of what is needed	
Step 7	I set goals, ordering the prioritising tasks to achieve them	
Step 8	I set goals and secure the right resources to achieve them	
Step 9	I set goals and plan to involve others in the best way	
Step 10	I create plans that are informed by my skill set and that of others	
Step 11	I create plans that include clear targets to make progress tangible	
Step 12	I create plans that are informed by external views, including constructive criticism	

My Strength (s)

My area (s) of Development





### **⊭CAREERS**& ENTERPRISE COMPANY