



Where can studying Business take you?

Highlighting the relevance of name of subject to future careers and opportunities



Why Business matters

Have you ever considered where studying Business can take you?

Today, we'll be exploring some of the career opportunities that are available to you, as well as the various pathways you can take to get there.





Explore a career as a...

Here are some example roles and careers linked to

Business





Explore a career as a...

Here are some example roles and careers linked to

Business







Discover more about the role

Explore careers using <u>National Careers Service</u> and find out about what jobs involve and how they are right for you

Includes:

- Average salary
- Typical hours
- Work patterns
- Pathways/How to become
- Essential Skills
- Daily tasks
- Career path and progression
- Current opportunities

Research Ideas:

Business Manager Intern

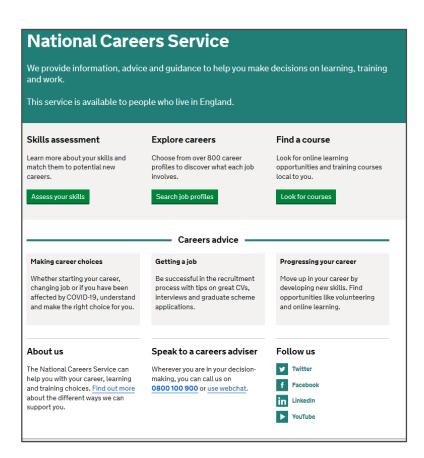
Entrepreneur (Franchise Owner)

Operations Manager

Production Manager

Sales Manager

Business Owner









Why not teach Business?

Start in the classroom, where you go from there is up to you. Bring your passion for your subject, keep learning, and pass your knowledge onto others

- No two days are the same and neither are the pupils
- Once qualified you can teach throughout your life
- You could teach abroad

- Progress your career into leadership and management
- Bring your outside interests into the classroom and your subject

Explore teaching

Daniel's Story

Jem's Story

Shaniqua's Story

The right skills to teach?

Work well in a team?

Love to nurture imagination?

Love to keep learning?

What makes a great teacher?







GCSE

While there are different routes you can take to be a teacher there are a few essential things that you will need:

• A minimum GCSE Grade 4 or above in English and maths (plus science if you want to teach primary)

A degree or equivalent qualification

A level

A levels are 2 years of study

T Level

T Levels are nationally recognised, technical qualifications for 16–19-year-olds. Designed by leading employers, one T Level is equivalent in size to 3 A levels

Vocational/Technical Qualification

These include BTEC, Applied General Qualifications (AGQ) and Vocational Technical Qualifications (VTQ) – all at Level 3

Apprenticeship

Apprenticeships are jobs which combine practical work and study. Intermediate is Level 2. Advanced is Level 3

Degree

Complete a degree course

It is possible to get QTS as part of an undergraduate degree, for example:

- Bachelor of Arts (BA) with QTS
- Bachelor of Education (BEd) with QTS
- Bachelor of Science (BSc) with QTS

Level 4/5 qualifications

Complete a L4/5 course and top up to a degree – L4/5 includes Certificate of HE, Diploma of HE, Higher Technical Qualification (HTQ), HNC, HND and Foundation degrees

Top up to a degree (Level 6) in a year of full-time study

Higher apprenticeships

Higher level apprenticeship (foundation degree / Level 5)

Degree apprenticeships

Degree apprenticeship (Level 6-7). There is a Level 6 Teaching apprenticeship programme

Initial Teacher Training (ITT) with qualified teacher status (QTS)

Teacher







Why not teach an activity?

- Pick a topic in Business you think you would like to try and teach
- Agree your choice of topic with your teacher and the length of session (and with which group)
 (It may be the perfect opportunity to try this with a younger class lower down the school, or as a transition activity for Y6)
- Plan a short activity to cover the topic in a way you feel will be engaging and memorable for your peers as part of a lesson starter, main activity or plenary

Consider:

- What are you trying to achieve (teach)? Be clear what information you intend to impart
- How will you make it fun? How will you make it 'stick'? How long will this take?
- What type of activity will you plan for? (written/practical)
- How will you know others have learned it?
- How will you make sure everyone is stretched and challenged?
- What will the end-product be?

Once you have checked it with your teacher, try the lesson with a small group (as agreed by your teacher) Try and get feedback during and after the session from those in the lessons and from the teacher

After, consider:

- What you enjoyed about the experience
- Whether this is something, with training, you would enjoy
- How you felt when others learned from you







Non-obvious jobs using Business: Ever thought about..?

- How to become a Drone Operator:

 Cary's story
- <u>Careers ideas and</u> <u>information - Business and</u> Economics

How to set up a Social Enterprise:
Alison's story

Insurance Account Manager | Explore careers | National Careers Service

Corporate Responsibility and Sustainability

Practitioner | Explorecareers | National

How to become a Sales Perfomance
Manager: Grant's story

School Business Manager | Explore careers | National Careers Service







Careers Service





MYPATH Job of the week (Business)













Business careers in a changing world: How can I future-proof my career pathway?

The world will be changing drastically in the next few years to cope with the impacts of climate change and nature loss, and the need to lower greenhouse gas emissions and unsustainable practices. How might this steer your choice of career path using your Business skills?

Sustainability

means meeting our own needs without compromising the ability of future generations to meet their own needs.

















Business careers in a changing world



Sustainability Manager (zero carbon farm)

Environmental Lawyer









Every career can be sustainable

- 1. Use your skills and passion for sustainability to help businesses adapt
- 2. Work for a company with sustainable values3. Innovate for a sustainable future








A spotlight on Technicians using Business

6|



Discover here how the technical jobs related to Business keep industries moving and the real difference technicians make in our lives.








Technicians
We make the
difference







Business Pathways









7 Combine Study and Work

Apprenticeships

- Market Research Executive
- Data Analyst
- Supply Chain Operative
- Human Resource Operative
- Marketing Executive
- PR Assistant

- Sustainability Business Specialist
- Project Manager
- Junior Energy Manager
- Assistant Buyer
- Coaching Professional

T Levels

T Levels | National Careers Service

Digital Business Services | T Levels

Digital Production, Design and Development |
T Levels

Digital Support Services | T Levels

Education and Childcare | T Levels

Accounting | T Levels
Finance | T Levels
Legal services | T Levels
Management and
Administration | T Levels

VTQs

Vocational Technical Qualifications (VTQs) | National Careers Service

- Business
- Applied Law Enterprise and Entrepreneurship
- Esports
- Marketing

- Preparing for a Business venture
- Business Accounting
- Administration (Business Professional)
- Enterprise and Marketing









7 Study Pathways



HTQs (Higher Technical Qualifications)

Higher technical qualifications (HTQs) | National Careers Service

You might find courses in:

- Business, Business Management or Business and Management
- Digital Technologies
- International Esports or Business Games Production
- Entrepreneurship and Small Business Management
- Accounting and Finance



A levels

A levels | National Careers Service

You might find courses in:

- Business
- Accounting
- Economics
- Law

Higher education

<u>Higher education | National Careers Service</u> <u>You can explore undergraduate courses in Business</u>

You might find courses in:

- Accountancy
- Business, Management and Administrative Studies
- Sports Management
- Psychology and Business
- Marketing Management
- Economics
- Entrepreneurship
- Marketing Business and Law
- Law









Work Pathways

Supported internships with an education, health and care plan

<u>Supported internships | National Careers Service</u>

Watch Saul's story

You might read about:

- Access to Work Funding (if you have a disability or health condition)
- Preparing for Adulthood
- Talking Futures (A parents' toolkit for career conversations)

School leaver schemes

School leaver schemes | National Careers Service

You might read about:

- How to fill in an application form
- How to write a CV
- Interview help
- Progressing your career (Careers Advice from NCS)









7 University League Tables

See at a glance the university ranking for Business

Business Rankings (thecompleteuniversityguide.co.uk)

Filter by:

- Overall score
- Entry standards
- Student satisfaction
- Research quality
- Research intensity
- Graduate prospects







1.Go to https://discoveruni.gov.uk/





2. Search for a course or subject

(You should get a page of search results, you can filter these by university or college, whether you want to study full or part time or perhaps you want to see that courses are near you)

Once you have had a look at a few different courses and subjects now it is time to compare some side by side

3. Check out this video which shows you how to use our comparison tool https://youtu.be/dBFzCQgTp81 - Pick 5 courses and add these as a saved course and then you can compare

4. Once you have your chosen five side by side, try to answer the following questions:

- a. What kinds of qualifications do students on the course have when they start the course?
- b. How many have a placement year?
- c. How many courses let you study abroad?
- d. Which has the highest student satisfaction rating? How do you know this?
- e. What kinds of job do graduates from this course go on to?
- f. Which course has the highest salary after three years? (higher/lower than national average)
- g. Choose your favourite course and explain why you chose this course over the others?

Discover Uni

Have you ever considered if higher education is right for you?







Discover Uni

Have you ever considered if higher education is right for you?

1.Go to https://discoveruni.gov.uk/

2. Search for a course or subject

(You should get a page of search results, you can filter these by university or college, whether you want to study full or part time or perhaps you want to see that courses are near you)

Once you have had a look at a few different courses and subjects now it is time to compare some side by side

- **3. Check out this video which shows you how to use our comparison tool** https://youtu.be/dBFzCQgTp81 Pick 5 courses and add these as a saved course and then you can compare
- 4. Once you have your chosen five side by side, try to answer the following questions:
- Is the data I am looking at for a course or a subject?
 - a. What year, or years, does the data relate to?
 - b. How many students or graduates is this data based on?
 - c. Does the data represent all the students on the course or subject area?
 - d. Does the data include people like me?
 - e. What factors might impact the data?





116

In 10 years time...

Job in 10 years time (related to Business):

What GCSEs helped you get this job:

What KS5 Pathways choice did you make and what did you study:

Apprenticeship

T level

A Level

other L3 equivalent

Post 18 pathways choices did you make: explain:

Study & Work

Study

Work

Essential skills used in the job:

Progression route:



Subject chosen (related to Business):

Local apprenticeships options:



Other options:

2|

My local options...

Local college options:

The pros and cons of these options for me:

Pros:

Cons:

Consider how these will apply and explain:

Cost ______

Travel _____

Convenience _____

Aspirations _____

Personal circumstances _____

Other

Final choice – justify:

Next steps:







Prepare a 3 - 5 minute talk to share with a small group on any role that interests you related to Business













Where can you go to study and what level of study?



What might a typical day look like?





My career path....







Business



Essential Skills

Here are three key skills needed for a career that uses





























	Video	Skills Builder Resource KS3	Skills Builder Resource KS4	Skills Builder Resource Post 16
The ability to use tactics and strategies to overcome setbacks and achieve goals	<u>Watch</u> <u>here</u>	Short Lesson Staying Positive Step 6-8	Short Lesson Staying Positive Step 8-10	Short Lesson Staying Positive Step 10-12
The ability to set clear, tangible goals and devise a robust route to achieving them	Watch here	Short Lesson Aiming High Step 6-8	Short Lesson Aiming High Step 8-10	Short Lesson Aiming High Step 10-12
Supporting, encouragin g and developing others to achieve a shared goal	<u>Watch</u> <u>here</u>	Short Lesson Leadership Step 6- 8	Short Lesson Leadership Step 8 -10	Short Lesson Leadership Step 10-12











	Staying Positive	I can do this
Step 6	I keep trying when something goes wrong and encourage others to keep trying too	
Step 7	I look for opportunities in difficult situations	
Step 8	I look for opportunities in difficult situations, and share these with others	
Step 9	I look for opportunities in difficult situations, and adapt plans to use the opportunities	
Step 10	I look for opportunities in difficult situations, and create new plans to use the opportunities	
Step 11	I identify risks and gains in opportunities	
Step 12	I identify risks and gains in opportunities, and make plans to manage them	

My Strength (s)				

My area (s) of Development					











	Aiming High	Tick which apply
Step 6	I set goals informed by an understanding of what is needed	
Step 7	I set goals, ordering the prioritising tasks to achieve them	
Step 8	I set goals and secure the right resources to achieve them	
Step 9	I set goals and plan to involve others in the best way	
Step 10	I create plans that are informed by my skill set and that of others	
Step 11	I create plans that include clear targets to make progress tangible	
Step 12	I create plans that are informed by external views, including constructive criticism	

My Strength (s)				

My area (s) of Development					











	Leadership	Tick which apply
Step 6	I manage disagreements to reach shared solutions	
Step 7	I recognise my own strengths and weaknesses as a leader	
Step 8	I recognise the strengths and weaknesses of others in my team	
Step 9	I recognise the strengths and weaknesses of others in my team, and use this to allocate roles accordingly	
Step 10	I support others through mentorship	
Step 11	I support others through coaching	
Step 12	I support others through motivating them	

My Strength (s)	My area (s) of Development



