



Where can studying Biology take you?

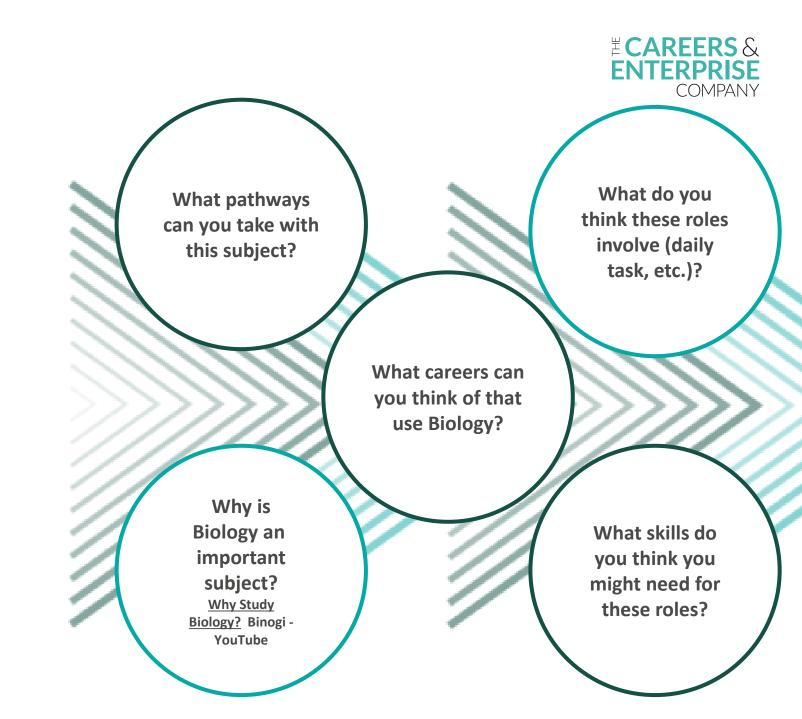
Highlighting the relevance of Biology to future careers and opportunities



Why Biology matters

Have you ever considered where studying Biology can take you?

Today, we'll be exploring some of the career opportunities that are available to you, as well as the various pathways you can take to get there.

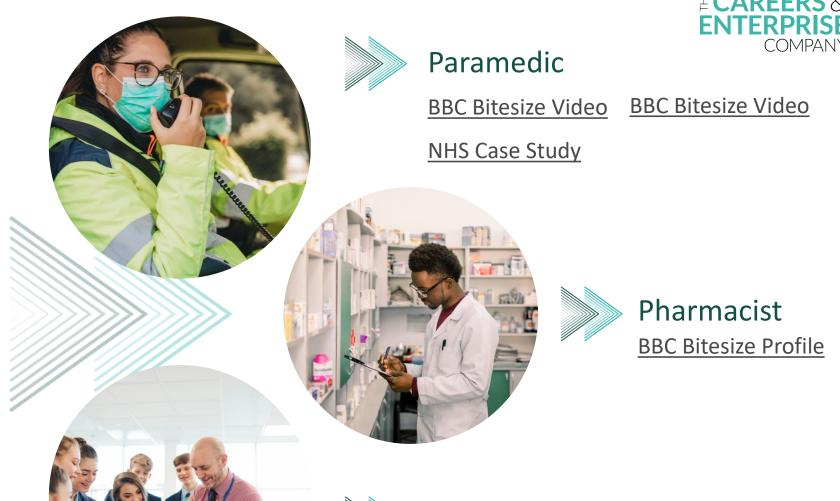




Explore a career as a...

Here are some example roles and careers linked to

Biology





Critical Care Technologist

BBC Bitesize case study BBC Bitesize case study

BBC Bitesize jobs in Healthcare



Explore a career as a...

Here are some example roles and careers linked to

Biology







Discover more about the role

Explore careers using <u>National Careers Service</u> and find out about what jobs involve and how they are right for you

Includes:

- Average salary
- Typical hours
- Work patterns
- Pathways/How to become
- Essential Skills
- Daily tasks
- Career path and progression
- Current opportunities

Research Ideas:

Paramedic

Pharmacist

Critical Care Technologist

Research Scientist

Mental Health Nurse

Ecologist

National Careers Service We provide information, advice and guidance to help you make decisions on learning, training This service is available to people who live in England. Skills assessment **Explore careers** Find a course Learn more about your skills and Choose from over 800 career Look for online learning match them to potential new profiles to discover what each job opportunities and training courses local to you Assess your skills Look for courses Careers advice Making career choices Progressing your career Whether starting your career. Be successful in the recruitment Move up in your career by changing job or if you have been process with tips on great CVs, developing new skills. Find affected by COVID-19, understand opportunities like volunteering interviews and graduate scheme and make the right choice for you. and online learning. About us Speak to a careers adviser Follow us **y** Twitter The National Careers Service can Wherever you are in your decisionhelp you with your career, learning making, you can call us on f Facebook and training choices. Find out more 0800 100 900 or use webchat. about the different ways we can in LinkedIn support you. ► YouTube







Why not teach Biology?

Start in the classroom, where you go from there is up to you. Bring your passion for your subject, keep learning, and pass your knowledge onto others

- No two days are the same and neither are the pupils
- Once qualified you can teach throughout your life
- You could teach abroad

- Progress your career into leadership and management
- Bring your outside interests into the classroom and your subject

Why is STEM important?

- It boosts essential skills such as problem solving and curiosity
- It helps you see and understand the wider world around you
- It helps young people become future entrepreneurs

Explore teaching The right skills to teach?

Vjendra's Story

Every Lesson Shapes a Life

Love to keep learning?

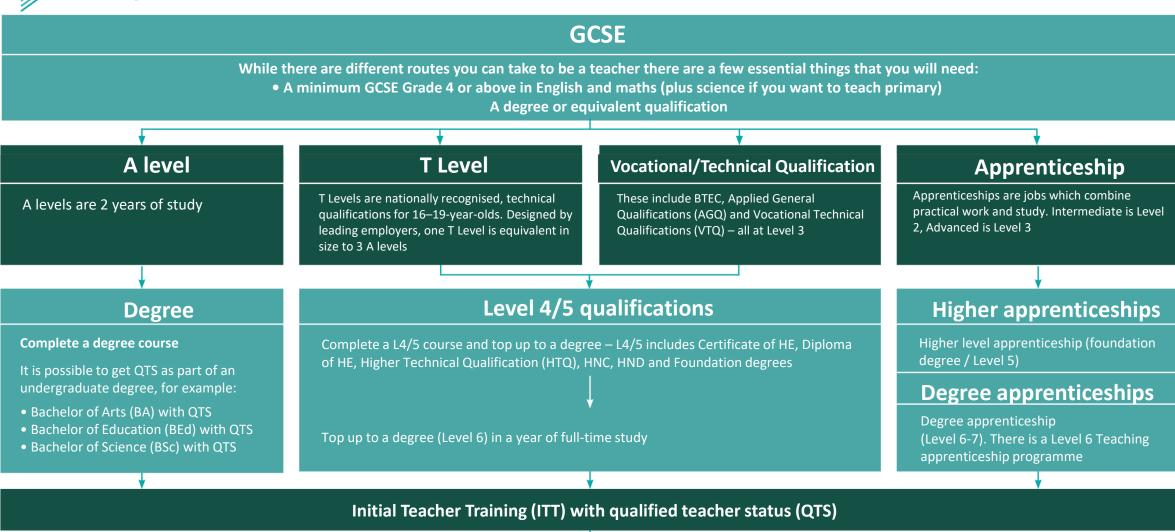
Work well in a team?

What makes a great teacher?









Teacher



Why not teach activity?





- Pick a topic in Biology you think you would like to try and teach
- Agree your choice of topic with your teacher and the length of session (and with which group)
 (It may be the perfect opportunity to try this with a younger class lower down the school, or as a transition activity for Y6)
- Plan a short activity to cover the topic in a way you feel will be engaging and memorable for your peers as part of a lesson starter, main activity or plenary

Consider:

- What are you trying to achieve (teach)? Be clear what information you intend to impart
- How will you make it fun? How will you make it 'stick'? How long will this take?
- What type of activity will you plan for? (written/practical)
- How will you know others have learned it?
- How will you make sure everyone is stretched and challenged?
- What will the end-product be?

Once you have checked it with your teacher, try the lesson with a small group (as agreed by your teacher) Try and get feedback during and after the session from those in the lessons and from the teacher

After. consider:

- What you enjoyed about the experience
- Whether this is something, with training, you would enjoy
- How you felt when others learned from you







Non-obvious subjects using Biology: Ever thought about..?

- How to become an Orthotist: Karrie's story
- Careers ideas and information - Science
- How to become a Science Journalist: Rosie's story

Biotechnologist | National **Careers Service**

How to become an Interpretation Officer: Chris's story

Oceanographer | Explore careers National Careers Service

Agronomist | National Careers









Service





MYPATH Job of the week (Biology)













MYPATH Science: Why bother?

Biology:

Cell Biology

Organisation

Infection and Response

Bioenergetics

Homeostasis

Inheritance, Variation & Evolution

Ecology

Photosynthesis

Please be aware MYPATH may add new videos so keep checking here for additions





Biology careers in a changing world: How can I future-proof my career pathway?

The world will be changing drastically in the next few years to cope with the impacts of climate change and nature loss, and the need to lower greenhouse gas emissions and unsustainable practices. How might this steer your choice of career path using your Biology skills?

Sustainability

means meeting our own needs without compromising the ability of future generations to meet their own needs.

(UN definition)















Every career can be sustainable

1. Use your skills and passion for sustainability to help businesses adapt

2. Work for a company with sustainable values 3. Innovate for a sustainable future

Biology careers in a changing world

















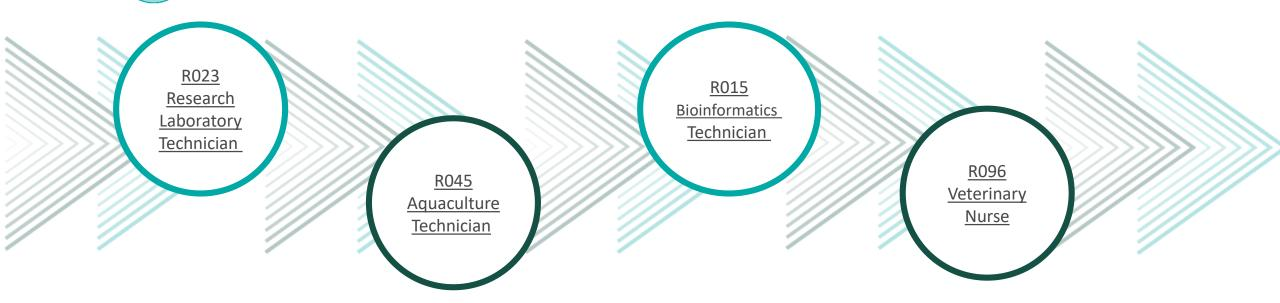


A spotlight on Technicians using Biology





Discover here how the technical jobs related to Biology keep industries moving and the real difference technicians make in our lives.







Technicians
We make the
difference

Find further resources here

Visit the Gallery here



A spotlight on Technicians using Biology





Discover here how the technical jobs related to Biology keep industries moving and the real difference technicians make in our lives.





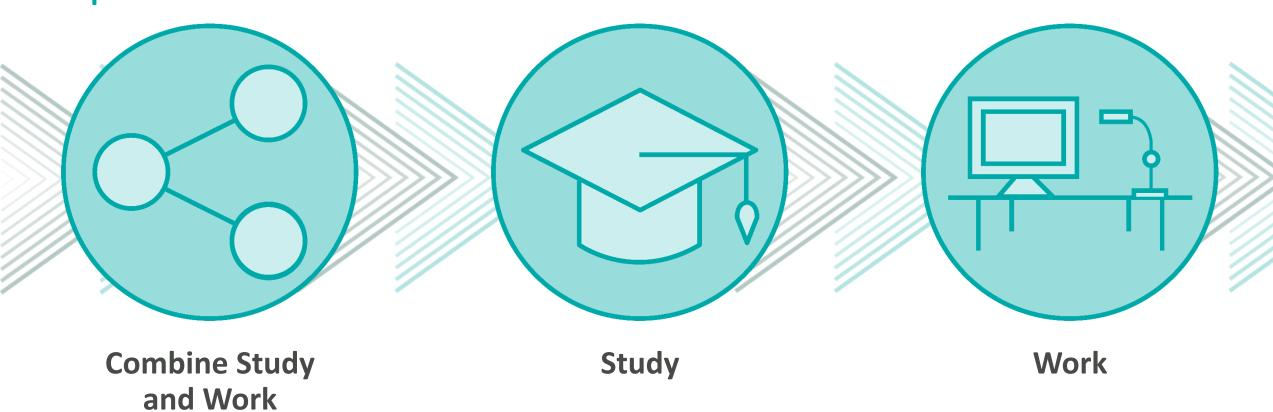


Technicians
We make the
difference





7 Biology Pathways









7 Combine Study and Work

Apprenticeships

- Nurse
- Laboratory Scientist
- Ecologist
- Marine Biologist
- Adult Care Worker

- Early Years Assistant
- Dental Nurse
- Optical Assistant
- Healthcare Assistant
- Childcare Assistant

T Levels

T Levels | National Careers Service

Education and Childcare | T Levels

Health | T Levels

Healthcare Science | T Levels

Science | T Levels

Animal Care and Management | T Levels

Agriculture, Land Management and Production | T Levels

VTQs

Vocational Technical Qualifications (VTQs) | National Careers Service

- Science
- Applied Science
- Land based











HTQs (Higher Technical Qualifications)

Higher technical qualifications (HTQs) | National Careers Service

You might find courses in:

- Molecular Biology
- Biological Scientist
- Biochemist
- Biophysicist
- Animal Science

- Forestry and Arboriculture
- Plant Science
- Environmental Science and Biology
- Zoology

A levels

A levels | National Careers Service

You might find courses in:

- Biology
- Science

Higher education

<u>Higher education | National Careers Service</u> You can explore undergraduate courses in Biology

You might find courses in:

- Biology
- Human Biology
- Molecular Science
- Animal Science
- Environmental Science









Work Pathways

Supported internships with an education, health and care plan

<u>Supported internships | National Careers Service</u>

Watch Saul's story

You might read about:

- Access to Work Funding (if you have a disability or health condition)
- Preparing for Adulthood
- <u>Talking Futures</u> (A parents' toolkit for career conversations)

School leaver schemes

School leaver schemes | National Careers Service

You might read about:

- How to fill in an application form
- How to write a CV
- Interview help
- Progressing your career (Careers Advice from NCS)







7 University League Tables

See at a glance the university ranking for Biology

Biology Rankings (thecompleteuniversityguide.co.uk)

Filter by:

- Overall score
- Entry standards
- Student satisfaction
- Research quality
- Research intensity
- Graduate prospects









1.Go to https://discoveruni.gov.uk/

2. Search for a course or subject

(You should get a page of search results, you can filter these by university or college, whether you want to study full or part time or perhaps you want to see that courses are near you)

Once you have had a look at a few different courses and subjects now it is time to compare some side by side

- **3.** Check out this video which shows you how to use our comparison tool https://youtu.be/dBFzCQgTp81 Pick 5 courses and add these as a saved course and then you can compare
- 4. Once you have your chosen five side by side, try to answer the following questions:
- a. What kinds of qualifications do students on the course have when they start the course?
- b. How many have a placement year?
- c. How many courses let you study abroad?
- d. Which has the highest student satisfaction rating? How do you know this?
- e. What kinds of job do graduates from this course go on to?
- f. Which course has the highest salary after three years? (higher/lower than national average)
- g. Choose your favourite course and explain why you chose this course over the others?

Discover Uni

Have you ever considered if higher education is right for you?







Discover Uni

Have you ever considered if higher education is right for you?

1.Go to https://discoveruni.gov.uk/

2. Search for a course or subject

(You should get a page of search results, you can filter these by university or college, whether you want to study full or part time or perhaps you want to see that courses are near you)

Once you have had a look at a few different courses and subjects now it is time to compare some side by side

- **3.** Check out this video which shows you how to use our comparison tool https://youtu.be/dBFzCQgTp81 Pick 5 courses and add these as a saved course and then you can compare
- 4. Once you have your chosen five side by side, try to answer the following questions:
- a. Is the data I am looking at for a course or a subject?
- b. What year, or years, does the data relate to?
- c. How many students or graduates is this data based on?
- d. Does the data represent all the students on the course or subject area?
- e. Does the data include people like me?
- f. What factors might impact the data?





In 10 years time

Job in 10 years time (related to Biology):

What GCSEs helped you get this job:

What KS5 Pathways choice did you make and what did you study:

Apprenticeship T level

A Level

other L3 equivalent

Post 18 pathways choices did you make: explain:

Study & Work

Study

Work

Essential skills used in the job:

Progression route:



Local college options:



Other options:

7	$((\circ))$

My local option

Subject c	hosen (related	l to Bio	logy)	:
-----------	---------	---------	----------	-------	---

Local apprenticeships options:

The pros	and cons	of these	options	for me:
Pros:				Cons:

Consider how these will apply and explain:
Cost
Travel
Convenience
Aspirations
Personal circumstances
Other

Final choice – justify:

Next steps:







Prepare a 3 - 5-minute talk to share with a small group on any role that interests you related to Biology





Where do you need to go to carry out the role



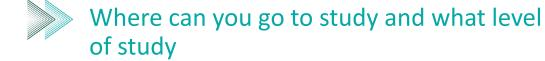


What's the chances of getting this role





Who do you look up to in this role





What might a typical day look like







My career path



















Video

Watch

here



Skills Builder

Short Lesson

Short Lesson

Aiming High Step

ep 6-8

6-8

Staying Positive St







Essential Skills

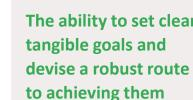
Here are three key skills needed for a career that uses Biology







The ability to
use tactics and
strategies to overcome
setbacks and achieve
goals
The ability to set clear,



The ability to find a
solution to a situation
or challenge



here



<u>n</u>	Short Lesson Problem
	Solving Step 8-10

<u>10</u>

Short Lesson **Problem Solving** Step 10-12

Resource KS3	Resource KS4	Resource Post 16

Short Lesson

Skills Builder

Short Lesson	Short Lesson
Staying Positive	Staying Positiv
<u>Step 8-10</u>	e Step 10-12



Step 10-12

Skills Builder









8| [



	Staying Positive	I can do this
Step 6	I keep trying when something goes wrong and encourage others to keep trying too	
Step 7	I look for opportunities in difficult situations	
Step 8	I look for opportunities in difficult situations, and share these with others	
Step 9	I look for opportunities in difficult situations, and adapt plans to use the opportunities	
Step 10	I look for opportunities in difficult situations, and create new plans to use the opportunities	
Step 11	I identify risks and gains in opportunities	
Step 12	I identify risks and gains in opportunities, and make plans to manage them	

My Strength (s)

My area (s) of Development







8 |





	Aiming High	I can do this
Step 6	I set goals informed by understanding of what is needed	
Step 7	I set goals, ordering and prioritising tasks to achieve them	
Step 8	I set goals and the right resources to achieve them	
Step 9	I set goals and plan to involve others in the best way	
Step 10	I create plans that are informed by my skill set and that of others	
Step 11	I create plans that include clear targets to make progress tangible	
Step 12	I create plans that are informed by external views, including constructive criticism	

My Strength (s)			

My area	(s) of	Development
---------	--------	-------------







8





	Problem Solving	I can do this
Step 6	I explore complex problems by identifying when there are no simple technical solutions	
Step 7	I explore complex problems by building my understanding through research	
Step 8	I explore complex problems by analysing the causes and effects	
Step 9	I create solutions for complex problems by generating a range of options	
Step 10	I create solutions for complex problems by evaluating the positive and negative effects of a range of options	
Step 11	I analyse complex problems by logical reasoning	
Step 12	I analyse complex problems by creating and testing hypotheses	

My Strength (s)

My area (s) of Development



